DISCLAIMER This report has been prepared by FirstRand Bank Limited, acting through Rand Merchant Bank ("RMB"), which is an authorised Financial Services Provider. The information contained in this report is confidential and intended solely for the intended recipient. This report may contain information proprietary to RMB and accordingly may not be reproduced, acted upon or disseminated in whole or in part without RMB's prior written consent. By receiving this report the recipient undertakes to keep the information contained in the report confidential and not to do any act or allow same to be done on his behalf which is in breach of the abovementioned prohibition. Any liability of whatsoever nature and howsoever arising on the part of RMB, its directors, officers, employees and agents relating to the contents of this report is hereby expressly disclaimed.



Tony.Carvalheiro@rmb.co.za +27-11-282-8151

iNkotha Investments

Monthly Report as at 30 November 2015

Notes Issued

Program Limit Total notes outstanding

Maximum tenor allowed Maximum tenor outstanding Average tenor Largest maturity Conditions preventing issuance

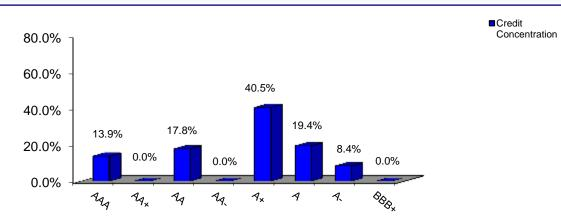
10 ZAR billion Issue Price 1,480 ZAR million Issue Price 1,480 ZAR million Outstanding Principal Amount 5 years and 1 day 5 years and 1 day 1 day (based on Original Principal Amount) 1,000 ZAR million Outstanding Principal Amount No (Yes/No)

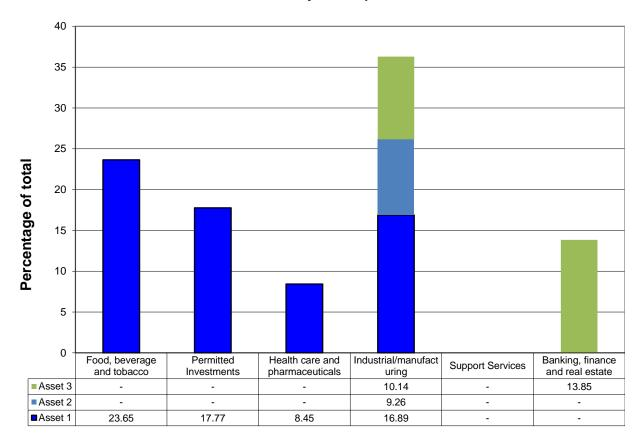
Assets

Maximum maturity Average maturity Largest % of any obligor Book value - Rated Assets Book value - Permitted Investments Program Wind Down Event

1.0 day 1.0 day (based on accreted value) 29% 1.217.0 ZAR million 263.0 ZAR million No (Yes/no)





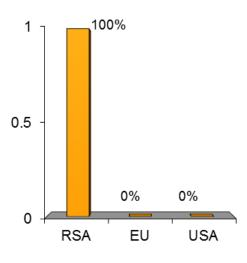


Industry make up of Portfolio

Exposures by Borrower (excluding permitted investments)

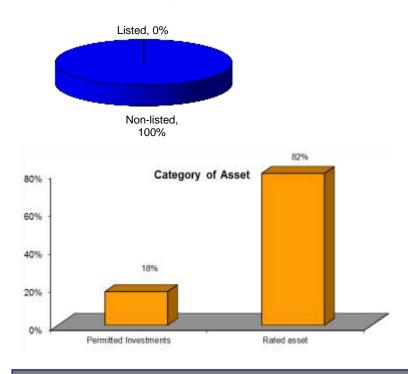
Name	Amount
Aspen Pharmacare Holdings Ltd	125,000,000
China Construction Bank	205,000,000
Barloworld Linited	150,000,000
Imperial Holdings Limited	250,000,000
Nampak Products Limited	137,000,000
Tiger Brands Limited	350,000,000





Country of Origination

Asset Listing Status



Other

Liquidity	facility	providers

Minimum Liquidity Commitment	
Credit Enhancement	

Make Whole Facility

Placement agents

Hedge counterparties Not Applicable

Simple Obligor Concentration Test: not to exceed 33% of rated assets

Not Applicable

Not Applicable

Not Applicable

RMB Money Market

The largest obligor concentration is 29%

Deal Specific News

Weighted average implied long term credit quality of the portfolio: A+ (RSA)

Weighted average implied short term credit quality of the portfolio: A1 (RSA)

Rating of notes in issue: A1 (RSA)